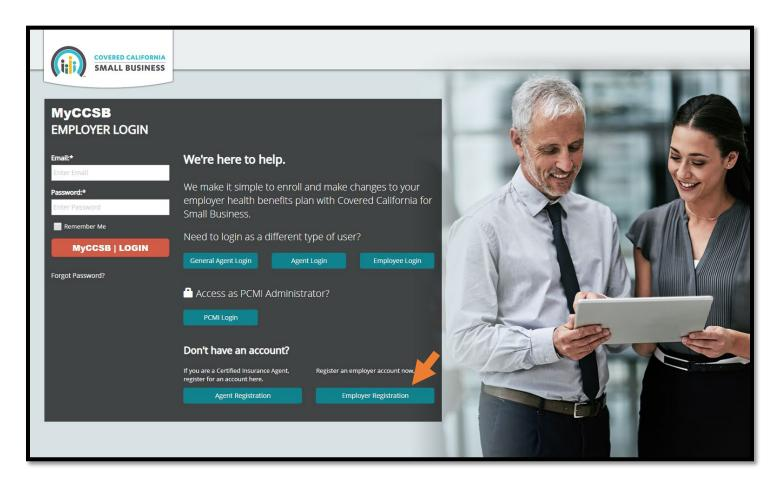


#### Step 1:

If you have not yet registered, click the "Employer Registration" button located under the section header "Don't have an account?"



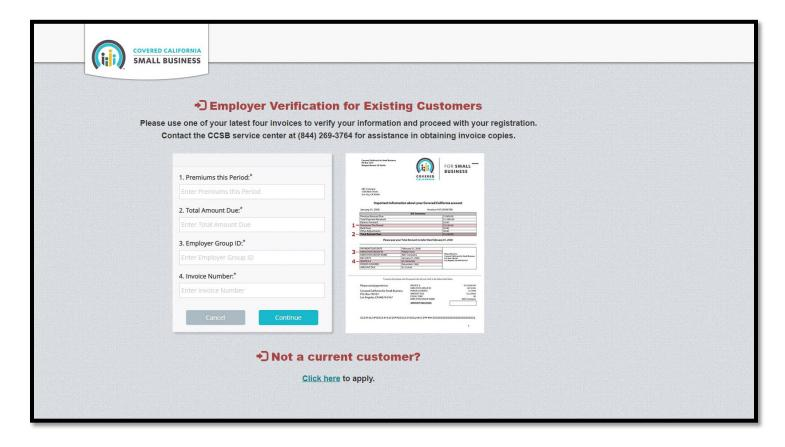


#### Step 2:

On the Employer Verification page, you will enter the information below from your latest invoice:

- The premiums for this period
- The total amount due
- The Employer Group ID
- The invoice number

Click "Continue" to proceed.



#### If you are not a current customer:

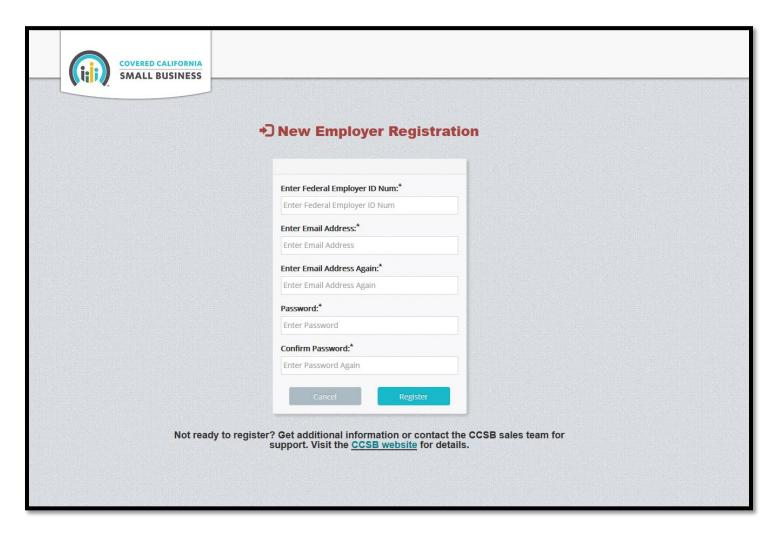
- Select the hyperlink "Click here to apply" at the bottom of the page.
- You will be redirected to a new page where you will need to fill in your Federal Employer ID Number (FEIN), email address (twice), and password (twice). Once all this information is filled in, click "Register."



# Step 3:

Now you will enter a password and confirm it.

Then enter your email address and click "Register."

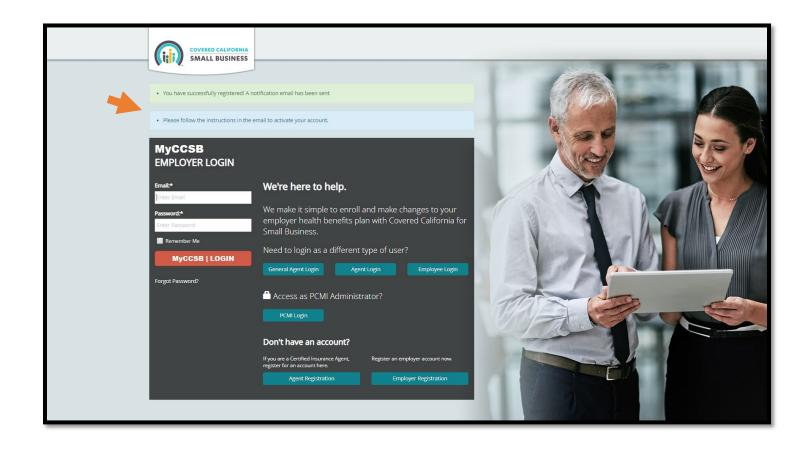


Note: The password needs to be at least 8 characters with at least 1 number **or** special character such as \*, !, @, \$.



# Step 4:

A message to follow instructions that were sent to your email and confirm your account by clicking on the provided link within the confirmation email.





#### Step 5:

From your email message, confirm your account by clicking on the provided link.



Covered California for Small Business <donotreply@covered.ca.gov>
Confirm your CCSB Portal account

Dear User:

Thank you for registering for the CCSB Portal.

Please click here to confirm your account.

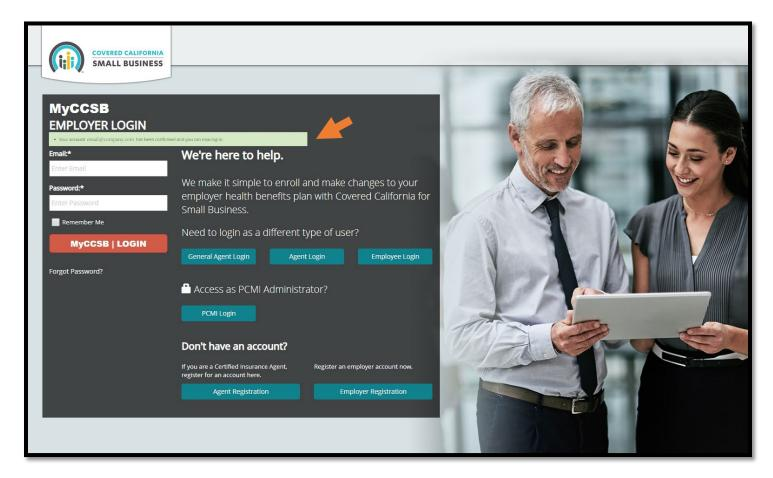
Once you see a confirmation message, click the link to be directed to the login page.

This is a system generated email, please do not reply.



# Step 6:

After clicking on the confirmation link, you will be redirected to the MyCCSB Portal login page where a confirmation message will appear.



You are now registered! Enter your email and password, and click login to access your account.